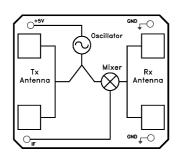

## 10.525GHz Microwave Motion Sensor Module



Block diagram and connection



# **Description**

HB100 Miniature Microwave Motion Sensor is a X-Band Bi-Static Doppler transceiver module. Its built-in Dielectric Resonator Oscillator (DRO) and a pair of Microstrip patch antenna array, make it ideal for OEM usage in motion detection equipment.

This module is ideally suitable for false alarms reduction in intruder detectors when work together with Passive Infrared (PIR) sensor. It can also be used for auto-door opening and vehicle speed measurement.

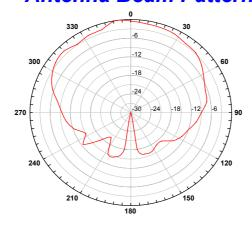
#### **Features**

- Low current consumption
- CW or Pulse operation
- Flat profile
- Long detection range

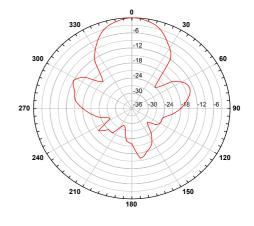
# **Applications**

- Microwave-PIR motion detector
- Speed measurement
- Lighting control

### Antenna Beam Pattern



**Azimuth** 



**Elevation** 

#### 深圳市新世联科技有限公司

地址:深圳市深南中路2066号华能大厦712室

电话: 0755-83680810 83680820 83680830 83680860

図til· www.apollounion.com

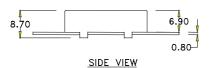
邮编:518031

传真: 0755-83680866

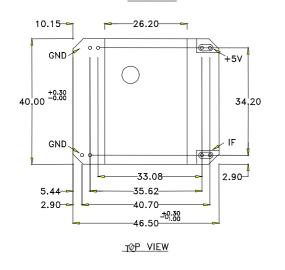
邮箱: sales@apollounion.com

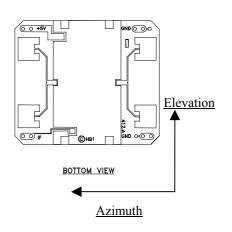
# Technical Specifications

## Outline diagram (All dimensions in mm)



| CONNECTION HOLE CHART |     |             |  |  |
|-----------------------|-----|-------------|--|--|
| DIAMETER              | QTY | PLATED THRU |  |  |
| 1.0                   | 8   | YES         |  |  |





Unless noted otherwise, the specifications are measured with +5VDC, CW operation, 12 k $\Omega$  load at ambient temperature of +25°C.

| Parameter                             | lotes | Min    | Тур.   | Max    | Units |
|---------------------------------------|-------|--------|--------|--------|-------|
| Frequency Setting                     | 1     | 10.520 | 10.525 | 10.530 | GHz   |
| Radiated Power (EIRP)                 | 1     | 12     | 15     | 20     | dBm   |
| Spurious Emission                     | 1     |        |        | -7.3   | dBm   |
| Settling Time                         |       |        | 3      | 6      | μSec  |
| Received Signal Strength              | 2     |        | 200    |        | μVp-p |
| Noise                                 | 3     |        |        | 5      | μVrms |
| Antenna Beam-width (3 dB) - Azimuth   |       |        | 80     |        | 0     |
| Antenna Beam-width (3 dB) - Elevation |       |        | 40     |        | 0     |
| Supply Voltage                        |       | 4.75   | 5.00   | 5.25   | VDC   |
| Current Consumption                   |       |        | 30     | 40     | mA    |
| Pulse Repetition Frequency            | 4     |        | 2      |        | KHz   |
| Pulse Width                           | 4     | 10     |        |        | μSec  |
| Operating Temperature                 |       | -15    |        | 55     | °C    |
| Weight                                |       |        | 8      |        | gm    |

Note 1: The radiated emissions of HB100 is designed to meet the requirements of Federal Communications Commission (FCC) rules, Part 15, Section 15.245 (use within a building or to open building door)

Note 2: The Received Signal Strength (RSS) is measured at the total 2 ways path loss of 93dB.

Note 3: The noise voltages are measured from 10 Hz to 100 Hz at the output port, inside an Anechoic chamber.

Note 4: Pulse operation.

Note 5: The design, manufacturing process and specifications of this device are subjected to change without prior notice.

Note 6: <u>CAUTION</u>: <u>ELECTROSTATIC SENSITIVE DEVICE</u>. Observe precautions for handling and storage.

**VER 1.02** 

#### 深圳市新世联科技有限公司

地址:深圳市深南中路2066号华能大厦712室

电话: 0755-83680810 83680820 83680830 83680860

网址: www.apollounion.com

邮编: 518031 传真: 0755-83680866

邮箱: sales@apollounion.com