DATA SHEET

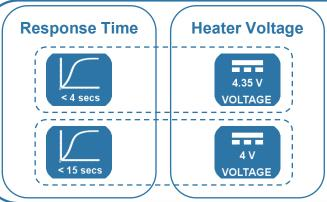
Zirconia O₂ Sensors

Miniature Series



- Zirconium dioxide (ZrO₂) sensing elements
- Long life, non-depleting technology
- Integral heating element
- High accuracy
- Requires an external interface board to operate¹









~ 180s



- No reference gas required
- No need for temperature stabilisation
- PCB mountable

TECHNICAL SPECIFICATIONS

Heater voltage²

Standard response sensor $4V_{DC} \pm 0.1V_{DC} (1.7A)$ Standby $1.65V_{DC}(0.7A)$

Fast response sensor $4.35V_{DC} \pm 0.1V_{DC} (1.85A)$

Standby $2V_{DC}(0.85A)$

Pump impedance at 700°C³ $< 6k\Omega$

-100°C to +250°C Permissible gas temperature

0-10 m/s Gas flow rate

Repetitive permissible acceleration 5g Incidental permissible acceleration 30g

OUTPUT VALUES

Oxygen pressure range 2mbar—3bar max 5mbar max Accuracy Internal operational temperature 700°C

Response time (10-90% step)

Output stabilisation time

Standard response sensor <15s Fast response sensor < 4s Warm up time (prior to sensor operation) 60s Warm up time (from standby) 20s



- Interface board sold separately.
- 2) It is important to measure the heater voltage as close to the sensor as possible due to voltage drops in the supply cable.
- The constant current source used in the pump circuit should be designed to drive a load of up to $6k\Omega$.

Apollosense Ltd

Adress: Room 712, Huaneng Building, Shennan Zhong Road, Shenzhen 518031, China

Tel: (86-755) 83680810 83680820 83680830 83680860 Fax: (86-755) 83680866

Hong Kong:

Adress: Unit 1502, Hollywood Plaza, 610 Nathan Road, Mong Kok, Kln., H.K.

Tel: (852) 2737 0903 Fax: (852) 2737 0938 Email: sales@apollounion.com

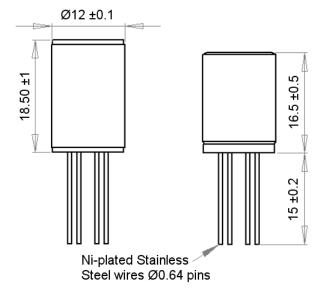


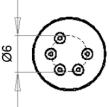


All dimensions shown in mm. Tolerances = ± 1 mm.

02S-T3 Standard Response (porous lid cap)

O2S-FR-T3 **Fast Response** (full porous cap)



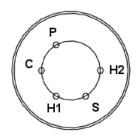






Mass: 7g

ELECTRICAL INTERFACE

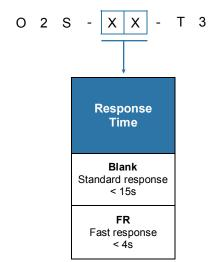


Wire	Designation
Р	Pump
С	Common
H1	Heater (1)
S	Sense
H2	Heater (2)

Note: Sensor pins must NOT be soldered. Connections should be crimped onto the pins.

ORDER INFORMATION

Generate your specific part number using the convention shown below. Use only those letters and numbers that correspond to the sensor options you require — omit those you do not.





Do not exceed maximum ratings and ensure sensor(s) are operated in accordance with their requirements.

Carefully follow all wiring instructions. Incorrect wiring can cause permanent damage to the device.

Zirconium dioxide sensors are damaged by the presence of silicone. Vapours (organic silicone compounds) from RTV rubbers and sealants are known to poison oxygen sensors and MUST be avoided. Do NOT use chemical cleaning agents.

Failure to comply with these instructions may result in product damage.

i INFORMATION

As customer applications are outside of Apollosense Ltd.'s control, the information provided is given without legal responsibility. Customers should test under their own conditions to ensure that the equipment is suitable for their intended application.

For detailed information on the sensor operation refer to application note AN0043 Operating Principle and Construction of Zirconium Dioxide Oxygen Sensors.

General Note: Apollosense Ltd. reserves the right to make changes to product specifications without notice or liability. All information is subject to Apollosense Ltd.'s own data and considered accurate at time of going to print.

Apollosense Ltd

Adress: Room 712, Huaneng Building, Shennan Zhong Road, Shenzhen 518031,

China

Tel: (86-755) 83680810 83680820 83680830 83680860 Fax: (86-755) 83680866

Hong Kong:

Adress: Unit 1502, Hollywood Plaza, 610 Nathan Road, Mong Kok, Kln., H.K.

Tel: (852) 2737 0903 Fax: (852) 2737 0938 Email: sales@apollounion.com