

Specification

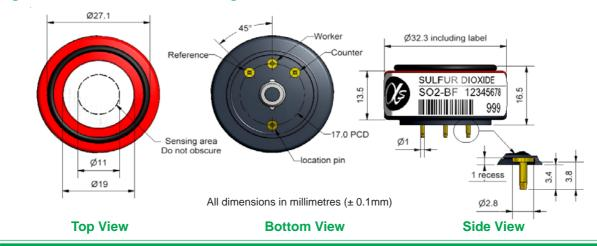
chnical

SO2-BF Sulfur Dioxide Sensor



Figure 1 SO2-BF Schematic Diagram

PATENTED



PERFORMANCE	Sensitivity Response time Zero current Resolution Range Linearity Overgas limit	nA/ppm in 20ppm SO ₂ t ₉₀ (s) from zero to 20ppm SO ₂ ppm equivalent in zero air RMS noise (ppm equivalent) ppm limit of performance warranty ppm error at full scale, linear at zero and 20ppm SO ₂ maximum ppm for stable response to gas pulse	300 to 480 < 40 < ± 0.5 < 0.1 100 < ± 2 1000
LIFETIME	Zero drift Sensitivity drift Operating life	ppm equivalent change/year in lab air % change/year in lab air, monthly test months until 80% original signal (24 month warranted)	< 0.1 < 4 > 24
ENVIRONMENTA	_	% (output @ -20°C/output @ 20°C) @ 20ppm % (output @ 50°C/output @ 20°C) @ 20ppm ppm equivalent change from 20°C ppm equivalent change from 20°C	78 to 90 100 to 120 < 0 to 1 < 0 to 2
CROSS SENSITIVITY	Filter capacity H ₂ S sensitivity NO ₂ sensitivity CI ₂ sensitivity NO sensitivity CO sensitivity H ₂ sensitivity C ₂ H ₄ sensitivity NH ₃ sensitivity	ppm·hrs % measured gas @ 20ppm H ₂ S % measured gas @ 10ppm NO ₂ % measured gas @ 10ppm CI ₂ % measured gas @ 50ppm NO % measured gas @ 400ppm CO % measured gas @ 400ppm H ₂ % measured gas @ 400ppm H ₂ % measured gas @ 20ppm NH ₃	450 < 2 < -120 < -50 < -10 < 1.5 < 0.5 < 50 < 0.1
KEY SPECIFICATIONS	Temperature range Pressure range Humidity range Storage period Load Resistor Weight	°C kPa % rh continuous (see note below) months @ 3 to 20°C (stored in sealed pot) Ω (recommended) g	-30 to 50 80 to 120 15 to 90 6 10 to 47 < 13

Note: Above 85% rh and 40°C a maximum continuous exposure period of 10 days is warranted. Where such exposure occurs the sensor will recover normal electrolyte volumes when allowed to rest at lower % rh and temperature levels for several days.

At the end of the product's life, do not dispose of any electronic sensor, component or instrument in the domestic waste, but contact the instrument manufacturer, Alphasense or its distributor for disposal instructions.

Apollosense Ltd

Shenzhen:

Adress: Room 712, Huaneng Building, Shennan Zhong Road, Shenzhen 518031,

China

Tel: (86-755) 83680810 83680820 83680830 83680860 Fax: (86-755)83680866

Hong Kong:

Adress: Unit 1502, Hollywood Plaza, 610 Nathan Road, Mong Kok, Kln., H.K.

Tel: (852) 2737 0903 Fax: (852) 2737 0938 Email: sales@apollounion.com



pecification

chnica

SO2-BF Performance Data

Figure 2 Sensitivity Temperature Dependence

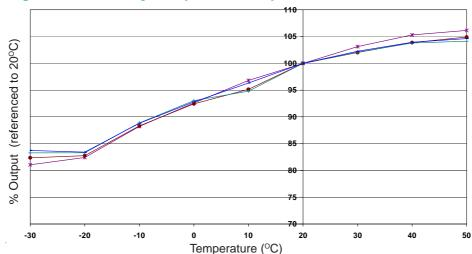


Figure 2 shows the variation in sensitivity caused by changes in temperature.

This data is taken from a typical batch of sensors.

Figure 3 Zero Temperature Dependence

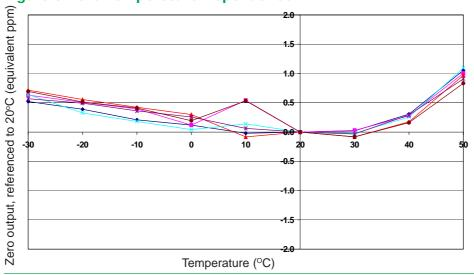


Figure 3 shows the variation in zero output caused by changes in temperature, expressed as ppm gas equivalent, referenced to zero at 20°C.

This data is taken from a typical batch of sensors.

Figure 4 Response to 1,000 ppm SO,

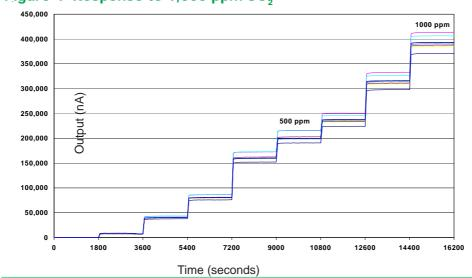


Figure 4 shows the response of the SO2-BF up to 1,000ppm SO₂.

This data is taken from a typical batch of sensors.

The output remains linear and stable up to 1,000ppm SO₂. Sensors recover from overgas without change to their performance.

Apollosense Ltd

Shenzhen:

Adress: Room 712, Huaneng Building, Shennan Zhong Road, Shenzhen 518031,

Tel: (86-755) 83680810 83680820 83680830 83680860 Fax: (86-755) 83680866

Hong Kong:

Adress: Unit 1502, Hollywood Plaza, 610 Nathan Road, Mong Kok, Kln., H.K.

Fax: (852) 2737 0938 Email: sales@apollounion.com

Tel: (852) 2737 0903